

Broadband Mapping, Infrastructure and Digital Equity

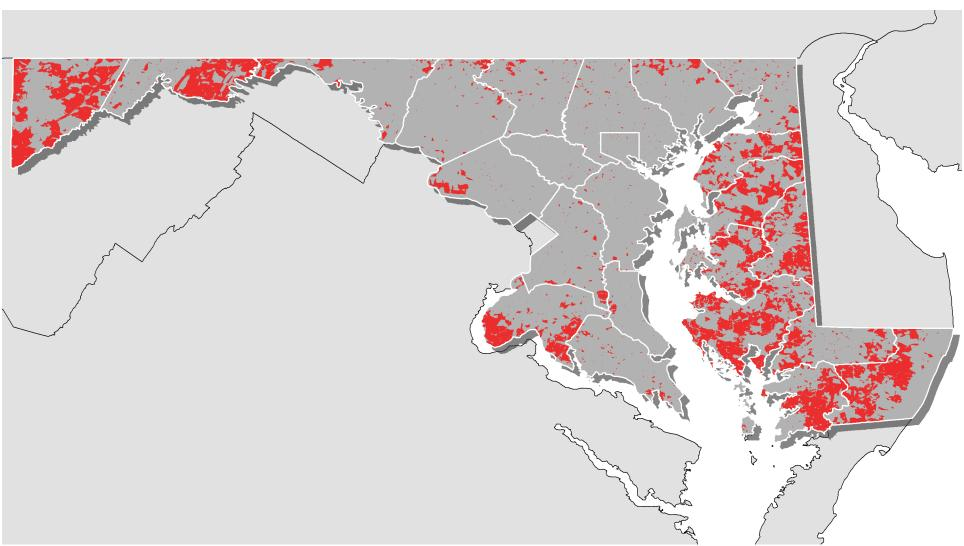
Kenrick Gordon, PE Director Office of Statewide Broadband





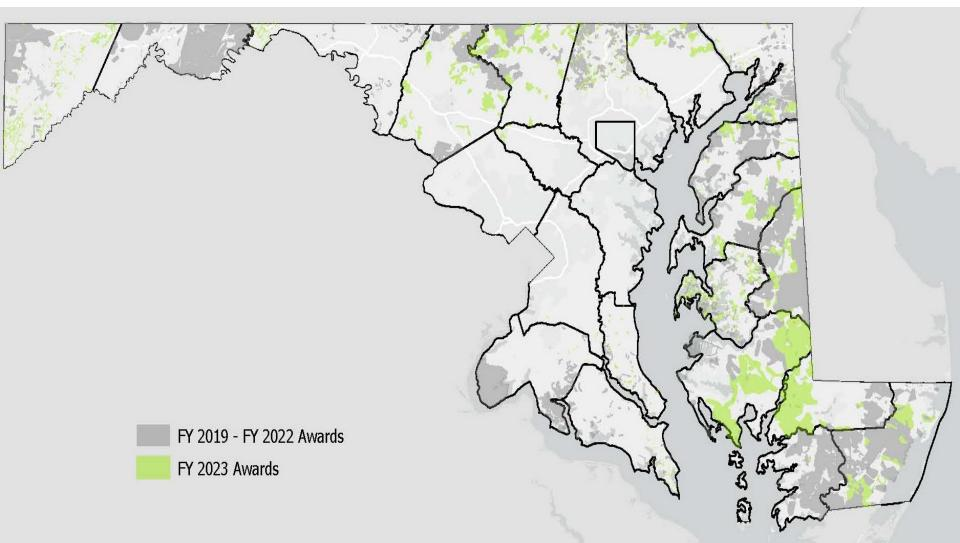
















What have we done

Broadband Infrastructure Funding by County

| County | DHCD Funding | Non-DHCD Funding | County Total | Locations Served |
|-----------------------|-----------------|---------------------|--------------|---------------------|
| Allegany | 3,847,347 | 8,356,284 | 12,203,631 | 3,510 |
| Anne Arundel | | | | |
| Baltimore City | | | | |
| Baltimore | 17,415,005 | 6,706,883 | 24,121,888 | 2,333 |
| Calvert | 3,266,365 | 1,726,284 | 4,992,649 | 379 |
| Caroline | 22,313,359 | 11,342,436 | 33,655,795 | 3,841 |
| Carroll | 27,751,392 | 10,854,267 | 38,605,659 | 3,190 |
| Cecil | 16,722,172 | 6,153,882 | 22,876,054 | 1,558 |
| Charles | 17,050,942 | 7,553,238 | 24,604,180 | 3,408 |
| Dorchester | 9,895,790 | 5,264,806 | 15,160,596 | 1,817 |
| Frederick | 19,610,838 | 7,331,267 | 26,942,105 | 2,195 |
| Garrett | 7,910,402 | 11,450,426 | 19,360,828 | 4,290 |

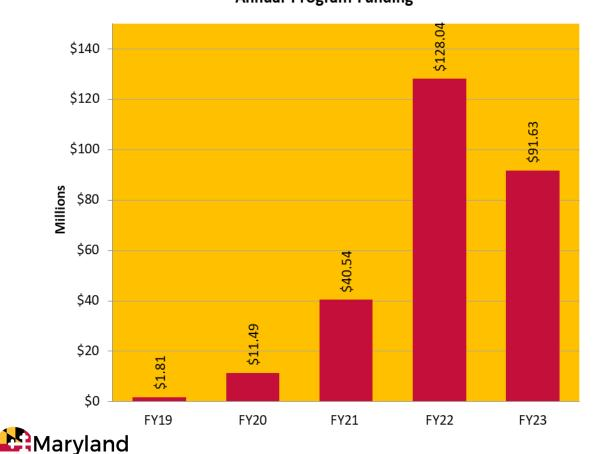
| County | DHCD Funding | Non-DHCD Funding | County Total | Locations Served |
|------------------------------|-----------------|---------------------|--------------|---------------------|
| Harford | 14,986,006 | 5,480,239 | 20,466,245 | 2,198 |
| Howard | 799,374 | 1,006,281 | 1,805,655 | 329 |
| Kent | 8,624,247 | 4,130,983 | 12,755,230 | 1,462 |
| Montgomery | 1,149,943 | 127,772 | 1,277,715 | 37 |
| Prince George's | 1,396,055 | 155,117 | 1,551,172 | 55 |
| Queen Anne's | 4,489,411 | 3,087,350 | 7,576,761 | 1,541 |
| St. Mary's | 4,614,665 | 2,910,361 | 7,525,026 | 733 |
| Somerset | 18,176,552 | 5,408,389 | 23,584,941 | 2,414 |
| Talbot | 9,659,965 | 20,524,223 | 30,184,188 | 5,992 |
| Washington | 5,796,162 | 2,316,670 | 8,112,832 | 1,204 |
| Wicomico | 13,655,322 | 7,165,585 | 20,820,907 | 1,973 |
| Worcester | 12,410,093 | 9,501,872 | 21,911,965 | 1,920 |
| FY19 - FY23 Total Funding | 241,541,407 | 138,554,615 | 380,096,022 | 46,379 |





Overall Broadband Funding By Program Area

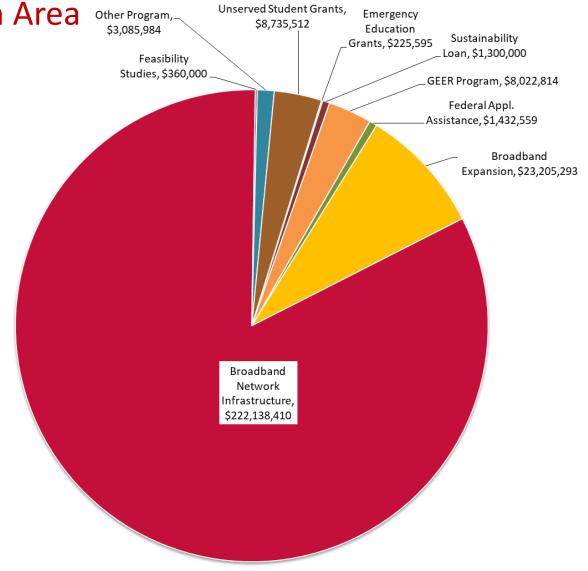




Jacob R. Day, Secretary

Owen McEvoy, Deputy Secretary

AND COMMUNITY DEVELOPMENT





Current OSB Programs

- Connect Maryland: Network Infrastructure
 - Fund broadband Infrastructure Deployment
- Neighborhood Connect
 - Funds expansion of existing broadband networks into neighborhoods lacking service
- Connected Communities
 - Funds networks that provide free or very low cost service to covered populations
- Digital Inclusion
 - Funds education related programs to expand the use of broadband
- Maryland Emergency Broadband Benefit
 - Provides up to a \$15 per month subsidy to eligible subscribers for broadband service
- Device Subsidy
 - Provides a free laptop to eligible households



Upcoming Programs

- 2 programs expected this summer
- Broadband for Public Housing
 - Will provide funding to wire public housing units lacking a broadband connection
- Broadband for Difficult to Serve Premises
 - Will provide grants to counties to help individual properties lacking broadband due to excessive costs for deployment
- Plus a second round of device grants





Broadband Equity Access and Deployment (BEAD)

- \$42.5 Billion program being managed by the Federal Department of Commerce, National Telecommunications Information Administration (NTIA)
 - Each state will receive a minimum of \$100 Million
 - Final amounts will be determined by a ratio of the number of unserved locations in the state vs. the US
 - Requires a broadband plan with a 5 year implementation plan
 - ➤ MD received \$5 Million to create and implement the plan
 - Requires community outreach and engagement
 - Requires a workforce development plan

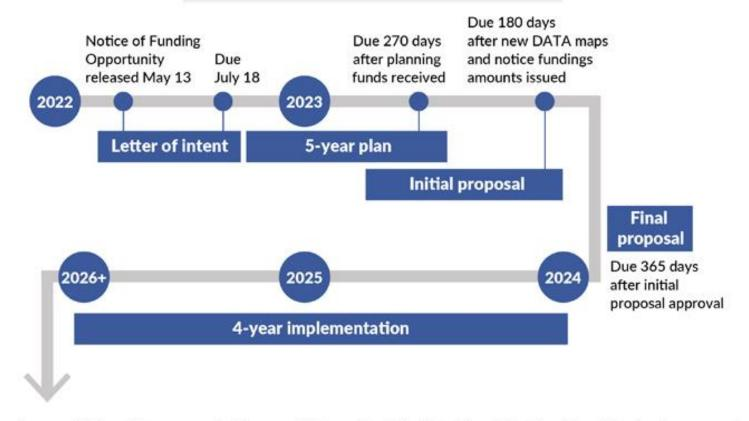




ESTIMATED TIMELINE

Timeline approximate unless exact date specified

BEAD Timeline



Source: National Telecommunications and Information Administration, "The Broadband Equity, Access, and Deployment Program: Program Details for Applicants" (webinar, May 2022), https://broadbandusa.ntia.doc.gov/sites/default/files/2022-06/June-1-Webinar-Presentation.pdf



© 2022 The Pew Charitable Trusts



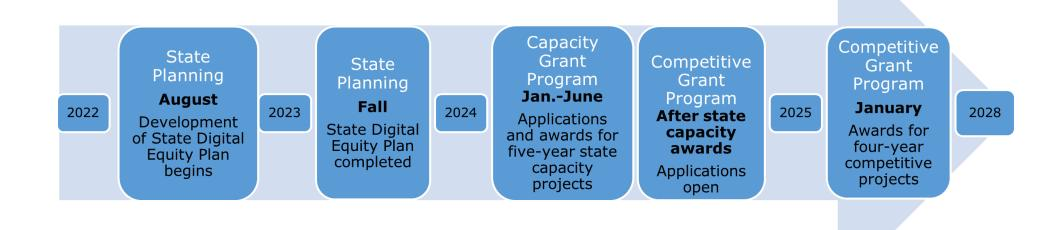
Digital Equity Act

- \$2.75 Billion program being managed by the Federal Department of Commerce, National Telecommunications Information Administration (NTIA)
 - Creates 3 programs
 - \$600 Million for planning MD received \$966,000
 - Requires a 5 year DE plan
 - \$1.44 Billion for implementation
 - > Amounts based on formula for plan implementation
 - \$1.25 Billion for a competitive grant programs
- NTIA has just published the draft regulations for these programs and is accepting comments through May 1, 2023.





Digital Equity Timeline





Wisconsin Public Service Commission